
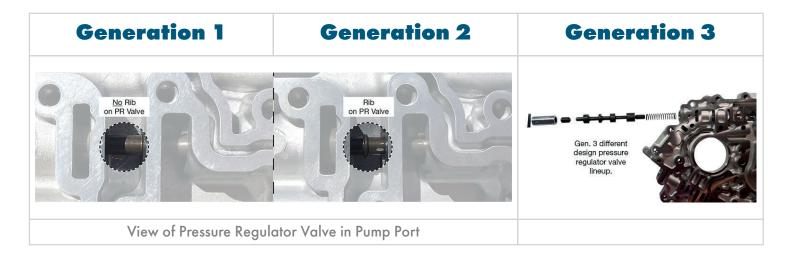
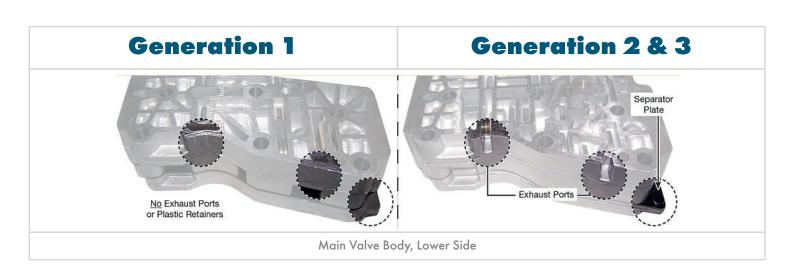
GM Gen. 1, 2 & 3 6T30, 6T40, 6T45, 6T50 Series Identification Guide







Generation 1




Generation 2 & 3




Valve Body, Upper Cove

Generation 1



Generation 2 & 3



= Pocket locations for 5 signal accumulator pistons.

Note channel casting worm track variations between Gen. 1 and Gen. 2 & 3. Gen. 2 & 3 include pockets for 5 signal accumulator pistons.

Generation 1



Many screens in filter plate.

Generation 2 & 3




Three screens in filter plate.


Note: Solenoid end cap color is not generationally significant.

TEHCM, Lower Side










TEHCM, Upper Side



Generation 2 & 3



TEHCM ID Plate